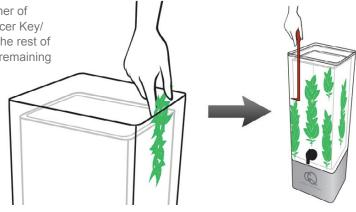
CQ **Strawberry Basil** Infused Water 1/2 pouch recipe will fill our 3.5-gallon beverage dispenser twice

- Ingredients
 - 1/2 Pouch of CQ Strawberry Puree
 - 12 Stalks of Basil
 - · 3 Gallons of Filtered Water



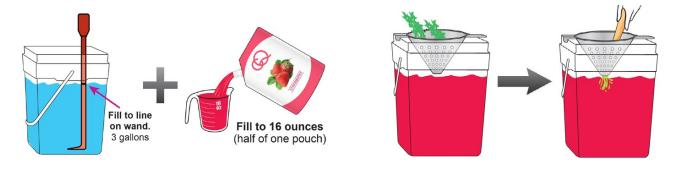
Decorating the Beverage Dispenser

To set the insert in place, position a slice at each corner of the jar between the insert and the jar. Use the CQ Slicer Key/ Wand to push the slices all the way down. Decorate the rest of the jar using the CQ Slicer Key/Wand to position the remaining slices as shown in the picture.



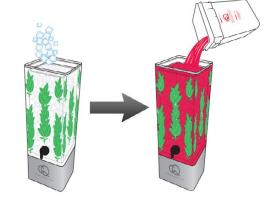
Infusing the Water

Using the CQ Slicer Key/Wand to measure the water level, fill the CQ Mixing Bucket with 3 gallons of cold, filtered water. Add 1/2 pouch of CQ Puree and stir. Next, place a metal strainer in the mixing bucket and muddle any remaining slices. This technique will ensure that no pieces end up blocking the spigot later.



Filling, Serving & Refreshing

Fill the beverage container to the top with ice cubes (about 10 lbs.) and add the CQ Infused Water. To refresh, add equal amounts of ice & CQ Infused Water.



CQ Infused Beverages, LLC

Subscriber Portal: account.cqbeverages.com

Phone: (877) 416-2646 • Email: support@cqbeverages.com