CQ **Strawberry Basil** Infused WaterAid® 1 pouch recipe will fill our 3.5-gallon beverage dispenser twice

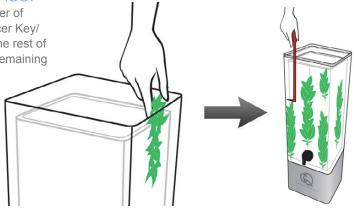
- Ingredients
 - 1 Pouch of CQ Strawberry Puree
 - 12 Stalks of Basil
 - 3 Gallons of Filtered Water



Decorating the Beverage Dispenser

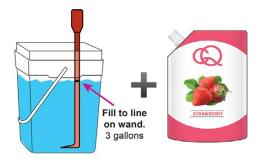
To set the insert in place, position a slice at each corner of the jar between the insert and the jar. Use the CQ Slicer Key/ Wand to push the slices all the way down. Decorate the rest of the jar using the CQ Slicer Key/Wand to position the remaining

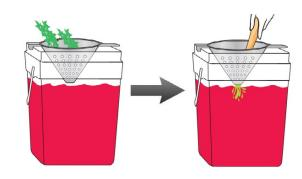




Infusing the Water

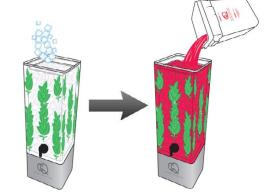
Using the CQ Slicer Key/Wand to measure the water level, fill the CQ Mixing Bucket with 3 gallons of cold, filtered water. Add 1 pouch of CQ Puree and stir. Next, place a metal strainer in the mixing bucket and muddle any remaining slices. This technique will ensure that no pieces end up blocking the spigot later.





Filling, Serving & Refreshing

Fill the beverage container to the top with ice cubes (about 10 lbs.) and add the CQ Infused WaterAid®. To refresh, add equal amounts of ice & CQ Infused WaterAid®.



CQ Infused Beverages, LLC

Subscriber Portal: account.cqbeverages.com

Phone: (877) 416-2646 • Email: support@cqbeverages.com